#### **CSEND FORUM:**

# Creating Sustainable Decent Work Conditions for the Informal Sector workers in India



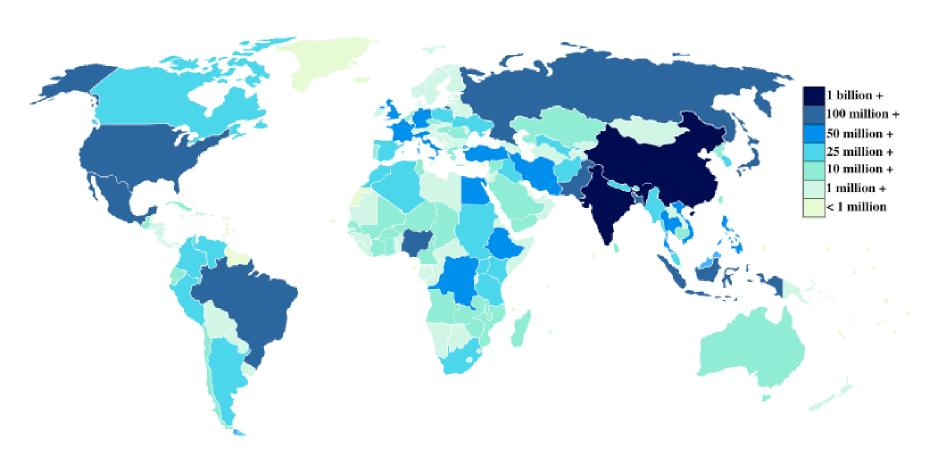


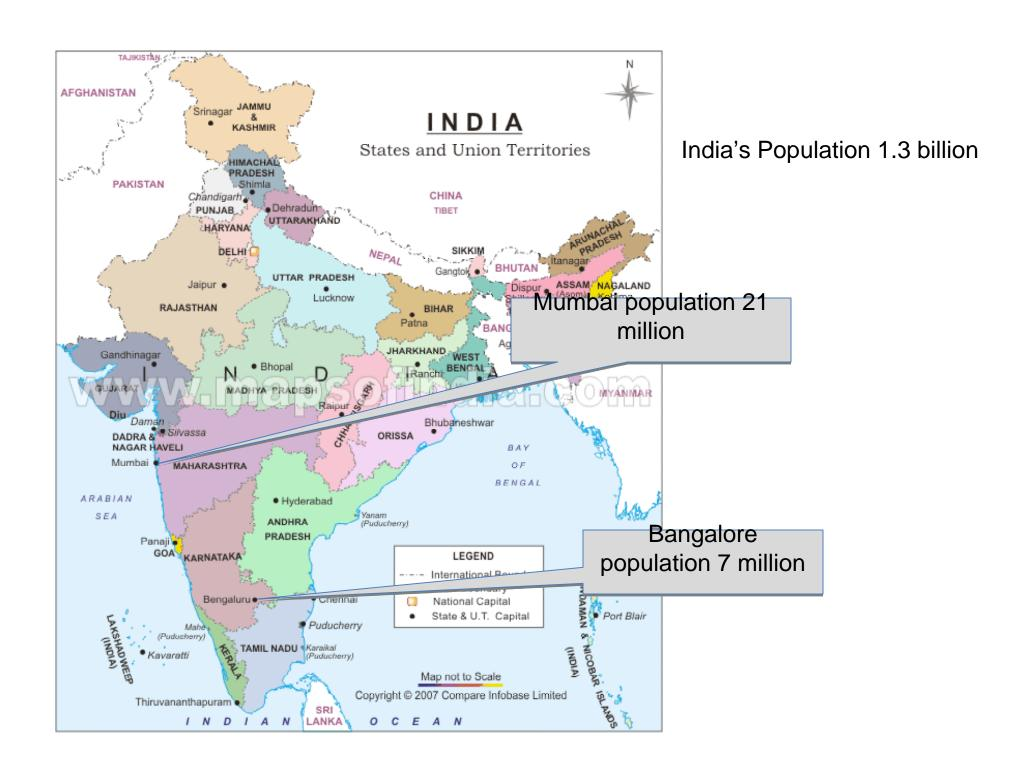
## LabourNet

Service sector market place for a million micro-entrepreneurs and workers

#### **Global Population**

#### 6.7 Billion people





#### Age Demography of population (millions)

Year	<15	15-64	65+	Total
2000	361	604	45	1010
2005	368	673	51	1093
2010	370	747	58	1175
2015	372	819	65	1256
2020	373	882	76	1331

#### India – recent numbers

- GDP (PPP) \$5.21 trillion (PPP) (2008 est.)
- GDP growth 9.6% (2006/07)
- GDP per capita \$978 (nominal); \$2,659 (PPP)
- GDP by sector agriculture: 19.9%, industry: 19.3%, services: 60.7% (2006 est.)
- Inflation (CPI) 12.01% (26 July 2008)
- Population
   below poverty line 25% (2002 est.)
- Labour force 509.3 million (2006 est.)
- Labour force
  - by occupation agriculture: 60%, industry: 12%, services: 28% (2003)
- Main industries textiles, chemicals, food processing, steel, transportation equipment, cement, mining, petroleum, machinery, software, services

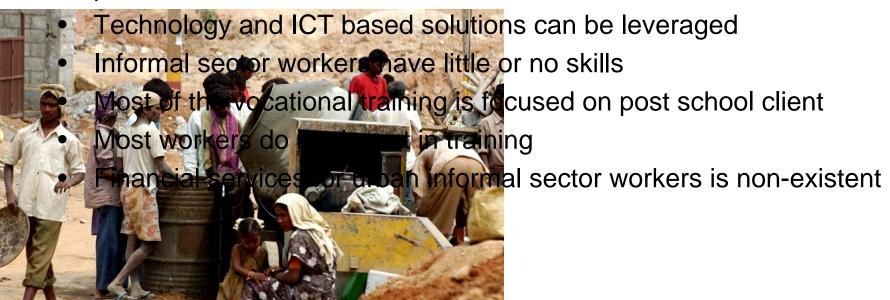


- 92% of the total workforce is informal sector
- 22 million construction workers
- In 1991, 39 million people migrated to urban areas
- Over 70% of the GDP is from urban centres
- A 2007 report by the state-run National Commission for Enterprises in the Unorganised Sector (NCEUS) found that 65% of Indians, or 750 million people, lived on less than 20 rupees per day, with most working in the "informal labour sector with no job or social security, living in abject



#### The basis for LabourNet

- Large migration from rural to urban areas and into each other
- Many services /employment will be short term life cycle (no full-term employment)
- The traditional sense of collective bargaining will not work for informal sector workers – they need alternative forms of social protection



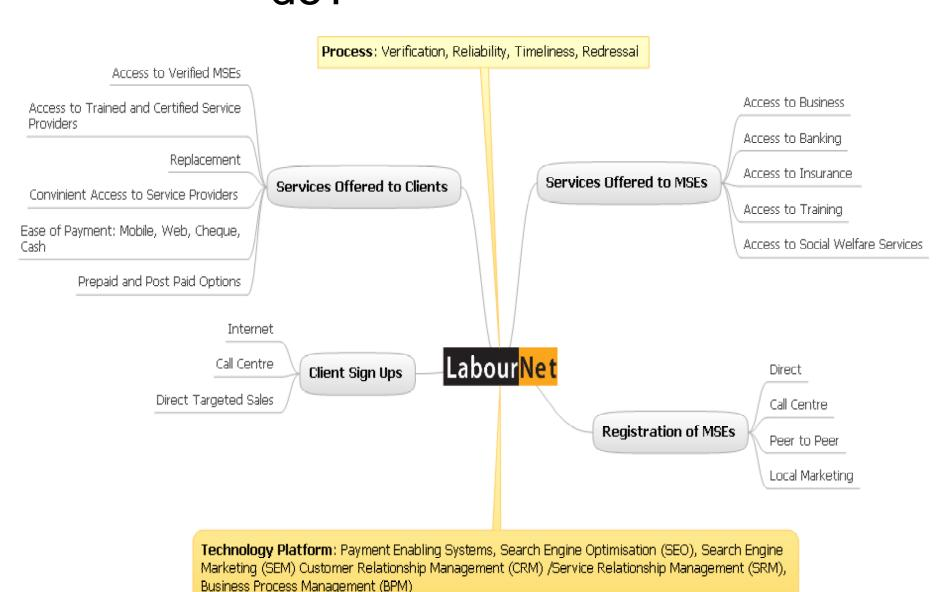
#### What does LabourNet hope to achieve

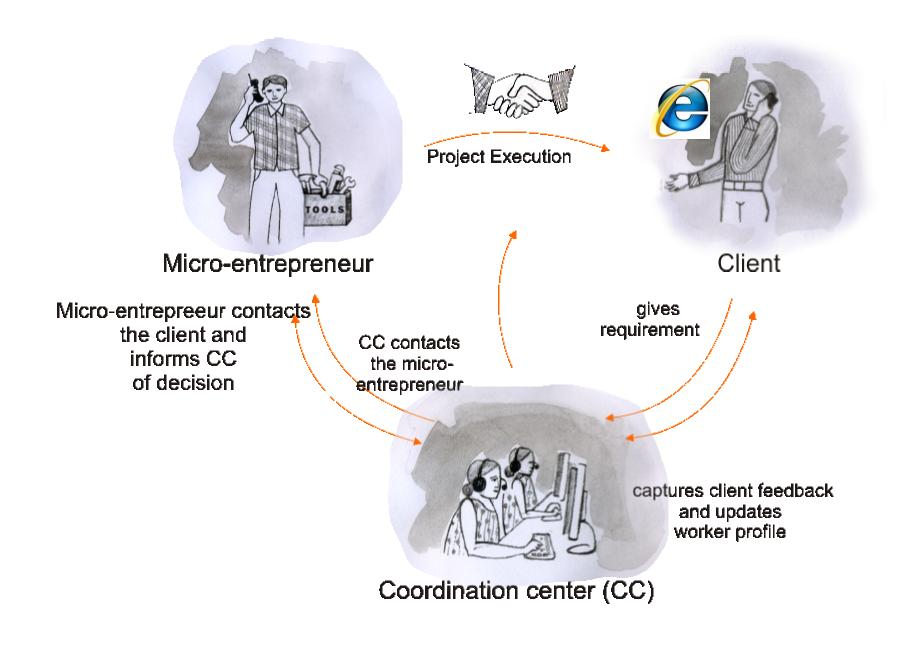
- Improve employability (employment)
- Improve incomes
- Training
- Access to health /accident cover
- Financial services

#### What market problem are we trying to solve

- Finding service providers for home, corporate and construction Projects
  - Home and corporate infrastructure repairs, maintenance, modifications and new projects
  - Domestic help for home, facility maintenance workers for small and large businesses
  - Drivers, gardeners, nannies, etc.,
- Offer increasingly trained service providers who can deliver quality service
  - All repair and maintenance and Project workers will be trained in higher and higher level of complexity
  - Domestic workers will be trained in house keeping
  - Likewise drivers, gardeners, cooks, nannies will be trained appropriately in modules for increasing complexity of service

### What will the venture do?





#### Revenue Model



A starter account sold to home users to service repairs involving, plumbing, electrical work, carpentry, masonry, etc. Staffing services for domestic maids, drivers, gardeners etc



A starter account sold to business users to service repairs involving, plumbing, electrical work, carpentry, masonry, etc.
Staffing services for housekeeping, drivers, gardeners etc

#### **PAYMENT MODES**

- Pre-Paid Cards
- Post Paid Service
- Project Cost

#### From MSE and Customer

- •Registration Fee
- Transaction Fee

#### **Service Fees**

- Tool and Material Manufacturers
- Web Advertisement

#### **Market Potential**

- Service providers
  - There is an estimated informal sector working population of 12.6 million in seven cities
- Middle income groups
  - An estimated 8.5 million households are in the middle income group (above 300,000 INR)
- Offices, Hospitals and Schools
  - There are more than 3 million small and medium businesses in the seven cities in India.

#### Value created

- For the micro entrepreneur
  - Average 50% increase in overall incomes
  - Improved skills and opportunity for growth
  - Access to ready information on jobs
  - Better access to financial and social services
- For the Client
  - Improved access to reliable services
  - Large number of competitive service providers to choose from
  - Easy payment options

#### LabourNet Scale up

#### **Model**



#### LabourNet Scale up Plan

Micro/Small

		Entrepreneurs and their	Labour Facilitation
	Population	workers	Centres
Cities	Millions	K	
Mumbai	21	264	9
Delhi	17	214	7
Kolkota	19	239	8
Chennai	8	101	3
Hyderabad	8	101	3
Bangalore	7	88	3
Pune	5	63	2
	85	1070	36

# THANK YOU